BOROUGH OF UPPER SADDLE RIVER



2019 Calendar Year Budget Presentation

June 6, 2019 Lerch, Vinci & Higgins, LLP

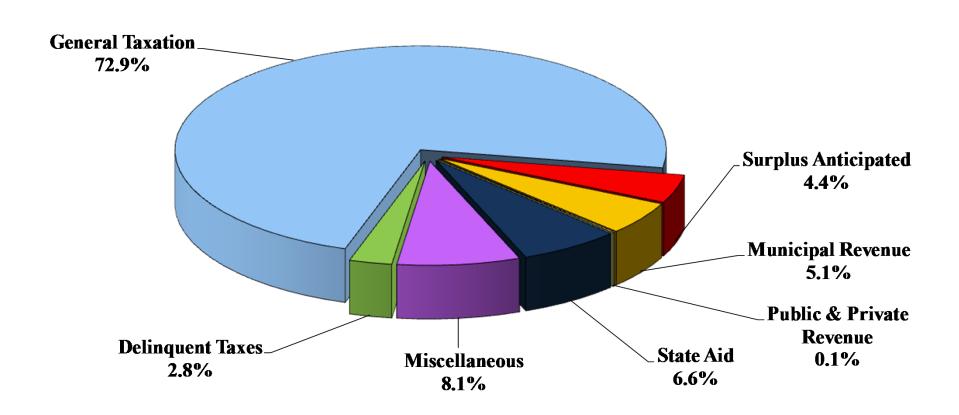
Borough of Upper Saddle River Breakdown of Revenues

| | Adopted | | | | | |
|--|-----------|-------------|----|------------|----|-----------------|
| | <u>20</u> | 19 Proposed | 2 | 018 Budget | - | <u>Variance</u> |
| Surplus Anticipated | \$ | 570,756 | \$ | 1,000,000 | \$ | (429,244) |
| Municipal Revenue * | | 666,714 | | 620,980 | | 45,734 |
| State Aid | | 858,614 | | 858,614 | | - |
| Public & Private Revenue | | 17,110 | | 15,417 | | 1,693 |
| Miscellaneous | | 1,048,264 | | 369,837 | | 678,427 |
| Delinquent Tax Rcpts. | | 364,000 | | 250,000 | | 114,000 |
| General Taxation (Includes Library) | | 9,444,627 | | 9,231,204 | | 213,423 |
| Total | \$ | 12,970,085 | \$ | 12,346,052 | \$ | 624,033 |

^{*} Municipal Revenues include - licenses, permits, fees, construction code etc.

Borough of Upper Saddle River 2019 Revenues

Where the Budget \$\$ Comes From



Borough of Upper Saddle River Tax Levy CAP

2019 Amount to be Raised by Taxation \$8,532,183

*Maximum permitted to be Raised by Taxation \$8,768,471

Amount below CAP \$ 236,288

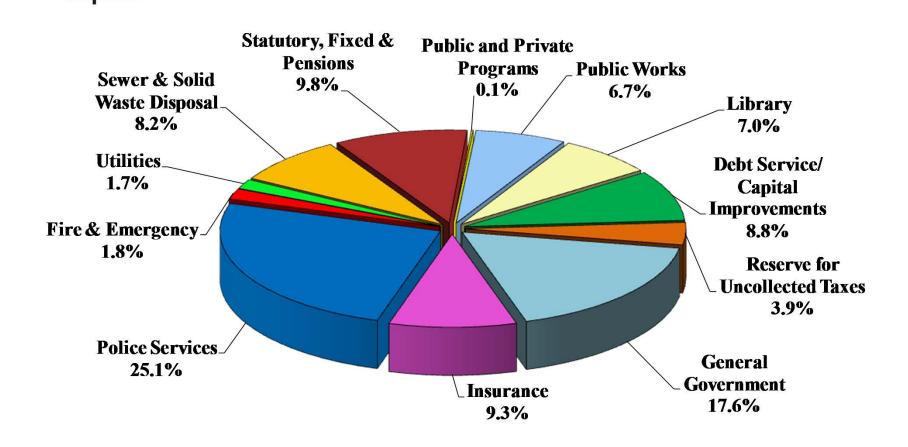
^{*} Includes CAP Banks, Excludes Library Tax

Borough of Upper Saddle River Budget Spending Analysis

| | | | | Adopted | | |
|------------------------------------|-----|------------|----|------------|----------|-----------|
| | 201 | 9 Proposed | 20 | 18 Budget | <u>\</u> | /ariance |
| General Government | \$ | 2,272,778 | \$ | 2,394,810 | \$ | (122,032) |
| Insurance | | 1,209,000 | | 1,171,000 | | 38,000 |
| Police Services | | 3,264,350 | | 3,081,000 | | 183,350 |
| Fire & Emergency Services | | 237,467 | | 248,800 | | (11,333) |
| Utilities | | 214,500 | | 196,000 | | 18,500 |
| Public Works | | 865,850 | | 851,000 | | 14,850 |
| Sewer & Solid Waste Disposal | | 1,065,806 | | 808,528 | | 257,278 |
| Library Contribution | | 912,944 | | 917,441 | | (4,497) |
| Statutory & Fixed Charges\Pensions | | 1,272,779 | | 1,194,448 | | 78,331 |
| Public and Private Programs | | 17,110 | | 17,886 | | (776) |
| Debt Service/Capital Improvements | | 1,137,501 | | 965,139 | | 172,362 |
| Res. for Uncollected Taxes | | 500,000 | | 500,000 | | |
| | \$ | 12,970,085 | \$ | 12,346,052 | \$ | 624,033 |

Borough of Upper Saddle River 2019 Appropriations

Where Your Budget \$\$ Goes



Borough of Upper Saddle River Appropriation CAP

Current Budget CAP Spending \$10,070,030

*Maximum permitted CAP Spending \$ 10,345,887

Amount below CAP \$ 275,857

* Includes CAP Banks


Borough of Upper Saddle River History of Tax Rate Apportionment

| | Proposed <u>2019</u> | 2018 Actual | <u>In</u> | <u>crease</u> | % <u>Change</u> |
|------------|----------------------|----------------|-----------|---------------|--------------------|
| MUNICIPAL* | \$ 0.419 | \$ 0.411 | \$ | 0.008 | 1.9% |
| COUNTY** | 0.311 | 0.306 | | 0.005 | 1.6% |
| SCHOOL | 1.661 | 1.644 | | 0.017 | 1.0% |
| TOTAL | \$ 2.391 | \$ 2.361 | \$ | 0.030 | <u>1.3%</u> |

^{*}Includes Library.

^{**}County estimated at a 2% increase in levy.

Borough of Upper Saddle River Where your Tax Dollar Goes 2019



Borough of Upper Saddle River Change in Assessed Value

| Effect on Municipal Por | tion of Tax Bill – Average | Residential Home* |
|-------------------------|----------------------------|-------------------|
| Proposed | Actual | 2019 |
| <u>2019</u> | <u>2018</u> | <u>Increase</u> |
| \$ 3,166 | \$ 3,105 | \$ 61 |

^{* 2018} and 2019 Average Residential Home Value - \$755,500, includes Library.